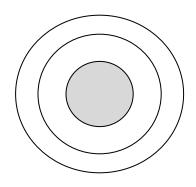
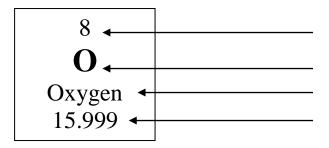
Part A: Atomic Structure

- 1. Draw five protons in the nucleus of the atom. Label them with their charge.
- 2. Draw six neutrons in the nucleus of the atom.
- 3. Draw two electrons in the first energy level and label them with their charge.
- 4. Draw three electrons in the second energy level and label them with their charge.
- 5. What element is represented by the diagram? _____



Part B: Atomic Calculations

6. Label the information provided in the periodic table.



- 7. What does the atomic number represent?
- 8. What does the atomic mass represent?
- _____+____
- 9. How would you figure the number of protons or electrons in an atom?
- 10. How would you figure the number of neutrons in an atom?
- 11. Use your knowledge of atomic calculations to complete the chart.

Element	Atomic Number	Atomic Mass	Protons	Neutrons	Electrons
Li	33	7			
P	15	31			
C1		35	17		
Ni	23			31	
K		39			I9
Ag	47			61	
H		I	I		
Si				I4	IĄ
W			74	IIO	
Ne				IO	10

Part C: Electron Configuration

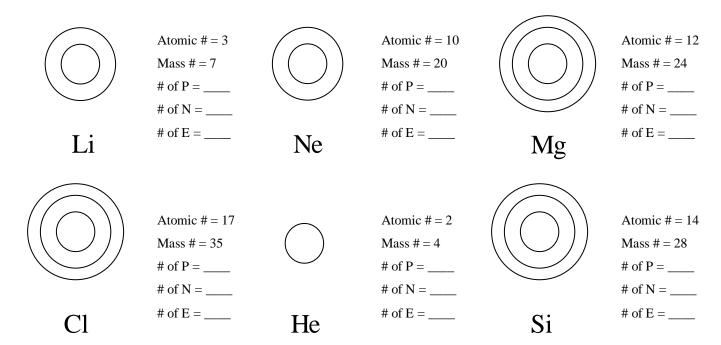
- 12. How many electrons can each level hold? 1st = _____ 2nd = ____ 3rd = _____
- 13. What term is used for the electrons in the outermost shell or energy level?
- 14. Scientists use two types of diagrams to show the electron configuration for atoms. Follow your teacher's directions to complete the diagrams.

Sulfur	Bohr Diagram Shows <u>all</u> electrons	
Atomic # = 16		
Atomic Mass = 32		
Protons =		
Neutrons =		
Electron =		

Lewis Structure
Shows valence electrons

S

15. Calculate the missing information and then draw the Bohr Diagram and Lewis Structure for each element.



- 16. Answer the questions below based on the elements in question #15.
- (1) Which elements had a filled outermost shell? _____
- (2) Which element would be most likely to lose electrons in a chemical bond?
- (3) Which element would be most likely to gain electrons in a chemical bond? _____
- (4) Which elements are not likely to bond with other elements? _____ Why? _____

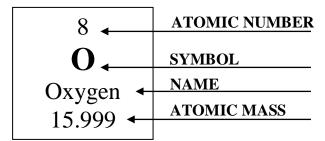
Atomic Basics Answer Key

Part A: Atomic Structure

- 1. Draw five protons in the nucleus of the atom. Label them with their charge.
- 2. Draw six neutrons in the nucleus of the atom.
- 3. Draw two electrons in the first energy level and label them with their charge.
- 4. Draw three electrons in the second energy level and label them with their charge.
- 5. What element is represented by the diagram? **BORON**

Part B: Atomic Calculations

6. Label the information provided in the periodic table.



7. What does the atomic number represent?

PROTONS or **ELECTRONS**

8. What does the atomic mass represent?

PROTONS + NEUTRONS

- 9. How would you figure the number of protons or electrons in an atom? USE THE ATOMIC NUMBER
- 10. How would you figure the number of neutrons in an atom? **SUBTRACT THE ATOMIC NUMBER FROM THE ATOMIC MASS**

11. Use your knowledge of atomic calculations to complete the chart.

Element	Atomic Number	Atomic Mass	Protons	Neutrons	Electrons
Li	3	7	3	4	3
P	15	31	15	16	15
C1	17	35	17	18	17
Ni	28	59	28	31	28
K	19	39	19	20	19
Ag	47	108	47	61	47
Н	1	I	I	0	1
Si	14	28	14	IĄ	IĄ
W	17	174	74	IIO	17
Ne	10	20	10	10	10

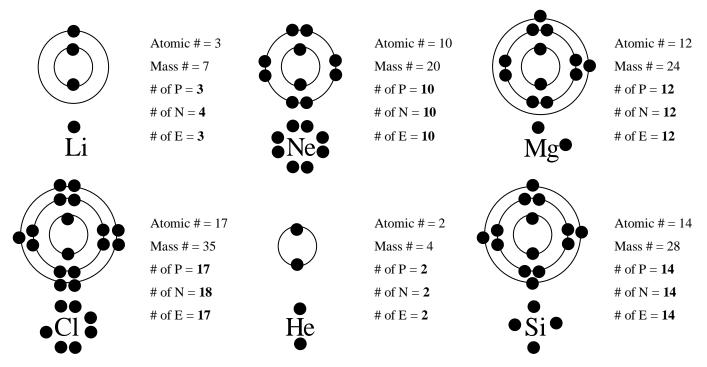
NOTE: The number protons and electrons is equal to the atomic number. To find neutrons, subtract the number of protons from the atomic mass. To find the atomic mass, add the number of protons and neutrons.

Part C: Electron Configuration

- 12. How many electrons can each level hold? 1st = 2 2nd = 8 3rd = 18
- 13. What term is used for the electrons in the outermost shell or energy level? **VALENCE**
- 14. Scientists use two types of diagrams to show the electron configuration for atoms. Follow your teacher's directions to complete the diagrams.

Sulfur	Bohr Diagram Shows all electrons	Lewis Structure Shows valence electrons
Atomic # = 16	Shows an electrons	Shows <u>valence</u> electrons
Atomic Mass = 32		••
Protons = 16		• S •
Neutrons = 16	? • • • • • • • • • • • • • • • • • • •	•
Electron = 16		

 $15. \ Calculate \ the \ missing \ information \ and \ then \ draw \ the \ Bohr \ Diagram \ and \ Lewis \ Structure \ for \ each \ element.$



- 16. Answer the questions below based on the elements in question #15.
- (1) Which elements had a filled outermost shell? **He & Ne**
- (2) Which element would be most likely to lose electrons in a chemical bond? Li (Only has 1 valence electron)
- (3) Which element would be most likely to gain electrons in a chemical bond? Cl (Only needs 1 more electron to fill its outer shell)
- (4) Which elements are not likely to bond with other elements? He & Ne Why? They have full outer shells.